

V.E.T. FIRST GRADE COLLEGE



(Permanently Affiliated to Bengaluru City University, Listed U/s 2(f) & 12(B) of UGC Act) #18, 14th Main, 2nd Phase J.P. Nagar, Bengaluru – 560078.

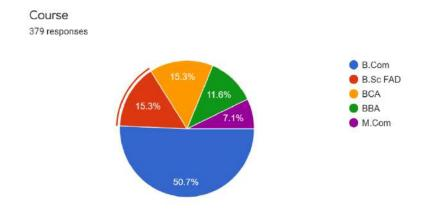
<u>"STUDENT SATISFACTION SURVEY ON TEACHING & LEARNING</u> <u>PROCESS"</u>

Feedback Analysis Report for Academic year 2020-2021

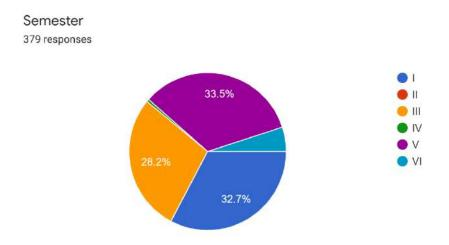
A student satisfaction survey is a questionnaire that the college send to their students. This template tells how students feel about their college's environment and facilities. This survey asks students to assess educational, social, and other aspects of the college. Survey feedbacks were collected from **379** respondents / students. The total number of the students in the college is 594 for the Academic Year 2020-21. This shows that 64% of the total students participated in the student satisfaction survey.

The survey was conducted to understand the student satisfaction regarding syllabus and curriculum, fairness in evaluation process, assistance in internships and industry visits, monitoring of progress by the class teachers / mentors, multiple opportunities provided to students for growth in the institution, recognition of strengths and weakness and proper guidance for the same and overall quality of teaching and learning in the institution.

The following is the detailed analysis of the same

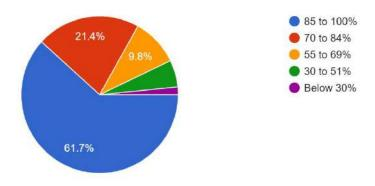


50.7% of the respondents are from B.Com course, **7.1**% of the respondents are from M.Com course, **15.3**% of the respondents are from BCA course,**11.6**% of the respondents are from BBA course and remaining **15.3**% of the respondents are from B. Sc- FAD course.

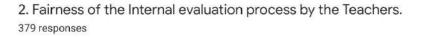


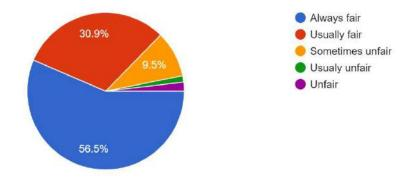
33.5% of the respondents are from V Semester, **32.7**% of the respondents are from I Semester, **28.2**% of the respondents are from II Semester and remaining **5.6**% of the respondents are from VI Semester and IV Semester.

1. How much of the syllabus was covered in the class? ³⁷⁹ responses



61.7% of the respondents indicated that 85% to 100% of the syllabus was covered in the class, **21.4**% of the respondents indicated that 70% to 84% of the syllabus was covered in the class, **9.8**% of the respondents indicated that 55% to 69% of the syllabus was covered in the classand remaining **7.1**% of the respondents indicated that 30% to 51% and below 30% of the syllabus was covered in the class.

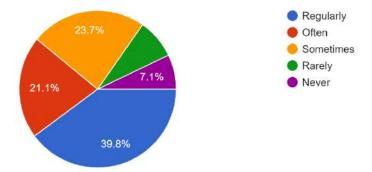




56.5% of the respondents indicated that the internal evaluation process by the teachers were **always fair**, 30.9% of the respondents indicated that the internal evaluation process by the teachers were **usually fair**, 9.5% of the respondents indicated that the internal evaluation process by the teachers by the teachers were **sometimes fair**

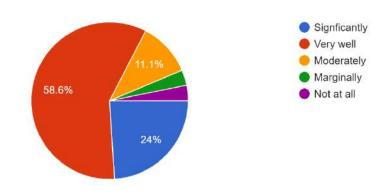
and remaining 3.1% of the respondents indicated that the internal evaluation process by the teachers were usually unfair or unfair.

3. The Institute takes active interest in promoting internship, Projects, Industrial Visit & Field trip 379 responses



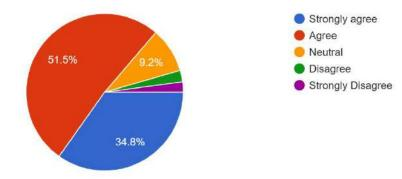
39.5% of the respondents indicated that the Institute takes active interest in promoting internship, projects, industrial visit & field trip **regularly**, **23.7%** of the respondents indicated that the Institute takes active interest in promoting internship, projects, industrial visit & field trip **sometimes**, **21.1%** of the respondents indicated that the Institute takes active interest in promoting internship, projects, industrial visit & field trip **often**, **7.1%** of the respondents indicated that the Institute takes active interest in promoting internship, projects, industrial visit & field trip **often**, **7.1%** of the respondents indicated that the Institute takes active interest in promoting internship, projects, industrial visit & field trip **often**, **7.1%** of the respondents indicated that the Institute takes active interest in promoting internship, projects, industrial visit & field trip **never and** remaining **8.3%** of the respondents indicated that the Institute takes active interest in promoting internship, projects, industrial visit & field trip **never and** remaining **8.3%** of the respondents indicated that the Institute takes active interest in promoting internship, projects, industrial visit & field trip **never and** remaining **8.3%** of the respondents indicated that the Institute takes active interest in promoting internship, projects, industrial visit & field trip **never and** remaining **8.3%** of the respondents indicated that the Institute takes active interest in promoting internship, projects, industrial visit & field trip **rarely**.

 The Class teachers monitors progress in your Institution, facilitates you in cognitive, social and emotional growth ³⁷⁹ responses

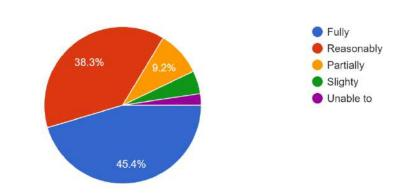


58.6% of the respondents indicated that the class teachers monitors progress in the Institution, facilities in cognitive, social and emotional growth **very well, 24**% of the respondents indicated that the class teachers monitors progress in the Institution, facilities in cognitive, social and emotional growth **significantly, 11.1**% of the respondents indicated that the class teachers monitors progress in the Institution, facilities in cognitive, social and emotional growth **moderately** and remaing **6.3**% of the respondents indicated that the class teachers monitors progress in the Institution, facilities in cognitive, social and emotional growth **moderately** and remaing **6.3**% of the respondents indicated that the class teachers monitors progress in the Institution, facilities in cognitive, social and emotional growth **moderately** and remaing **6.3**% of the respondents indicated that the class teachers monitors progress in the Institution, facilities in cognitive, social and emotional growth **moderately** and remaing **6.3**% of the respondents indicated that the class teachers monitors progress in the Institution, facilities in cognitive, social and emotional growth **marginally and not at all.**

5. The Institution provides multiple opportunities like Sports, Cultural, NSS etc., to learn & grow 379 responses

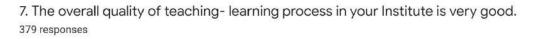


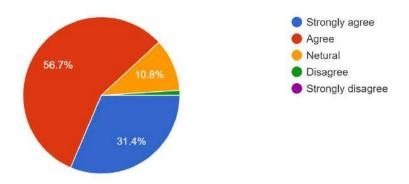
51.5% of the respondents **agreed** that the Institution provides multiple opportunities like sports, cultural, NSS, etc., to learn & grow, **34.8**% of the respondents **strongly agreed** that the Institution provides multiple opportunities like sports, cultural, NSS, etc., to learn & grow, **9.2**% of the respondents **were neutral about** the Institution providing multiple opportunities like sports, cultural, NSS, etc., to learn & grow and remaining **4.5**% of the respondents **disagreed or strongly disagreed** that the Institution provides multiple opportunities like sports, cultural, NSS, etc., to learn & grow.



 The teachers identify your strengths and encourage you with providing right level of challenges.
379 responses

45.4% of the respondents indicated **fully** that the teachers identify the strengths and encourage the students with providing right level of challenges, **38.3**% of the respondents indicated that the teachers identify the strengths and encourage the students with providing right level of challenges **reasonably**, **9.2**% of the respondents indicated **partially** that the teachers identify the strengths and encourage the students with providing right level of challenges and remaining **7.1**% of the respondents indicated that the teachers **slighty or unable to** identify the strengths and encourage the students with providing right level of challenges.





56.7% of the respondents **agreed** that the overall quality of teaching-learning process in the Institute is very good, **31.4**% of the respondents **strongly agreed** that the overall quality of teaching-learning process in the Institute is very good, **10.8**% of the respondents **netural** about the overall quality of teaching-learning process in the Institute is very good remaining **1.1**% of the respondents **disagreed** that the overall quality of teaching-learning process in the Institute is very good.

8. Give observation / Suggestions to improve the overall teaching - learning experience in the Institution

- Teaching is good. I suggest that teachers should give group mini projects on the respective subjects.
- We are able to understand the teaching
- Mix the teachers with all languages it will help
- Development of conducting co- curriculum programmes
- Everything good
- Good in giving education and knowledge with physical and mental activities
- Happy in my dream college
- Everything is fine

- conduct more sports and trip activities
- Overall good
- By providing more workshop
- This learning experience is good
- Give important question which can help us in exam
- It's good no improvement needed
- Revision/teaching
- Add extra curricular activities for PG students
- Offline class is best
- Doing nice continue
- Satisfied
- Teaching is ok ok but we can understand that for a little time and later we will forget
- conduct sports and trip activities
- Recording class should be sent to children
- Timing's problem
- Techers should teach in Kannada also not only English all the time

Overall, 85% of the students are satisfied with the quality of teaching and learning in the institution.

Prepared by,

B. N. Sattyalohama

Dr. B. N. Šathya Bhama Associate Professor VETFGC

Verified by, VET FIRST GRADE COLLEGE

B Rammya DINATOR Principal & Academic Director IQAC Coordinator FIRST GRADE COLLEGE J.P. Nagar, Bangalore - 560 078

Tellus .